



Disclaimer

This document has been prepared by Mizrahi-Tefahot Bank Ltd (UMTB) solely for use at the company's presentation.

The information contained in this document has not been independently verified. No representation or warranty express or implied is made as to, and no reliance should be placed on, the fairness, accuracy, completeness or correctness of the information or opinions contained herein. None of the company, or any of their employees or representatives shall have any liability whatsoever (in negligence or otherwise) for any loss howsoever arising from any use of this document or its contents or otherwise arising in connection with this document.

This document is being supplied to you solely for your information and may not be reproduced, redistributed or passed on, directly or indirectly, to any other person or published, in whole or in part, for any purpose. The distribution of this document may be restricted by law, and persons into whose possession this document comes should inform themselves about, and observe, any such restrictions. By accepting this report you agree to be bound by the foregoing instructions.

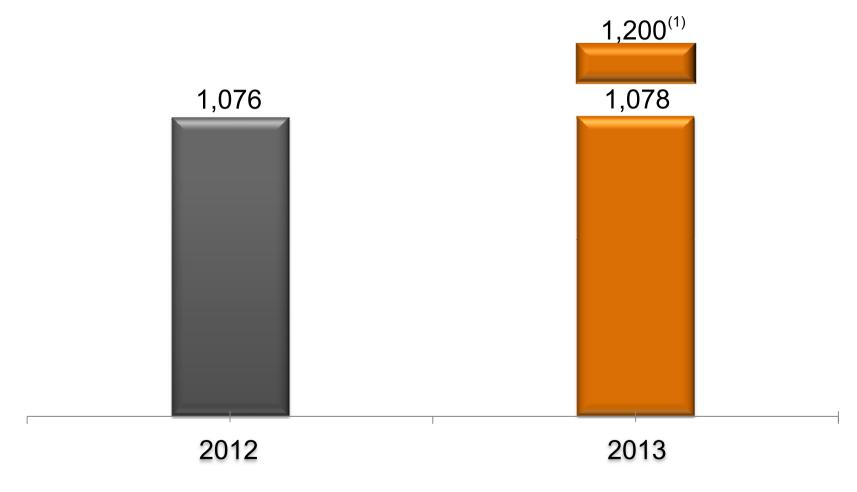
Forward looking statements for the company's business, financial condition and results of operations, are subject to risks and uncertainties, that could cause actual results to differ materially from those contemplated. Such forward looking statements, include but are not limited to, product demand, pricing, market acceptance, changing economic conditions, risks in product and technology development and the effect of the company's accounting policies, as well as certain other risk factors which are detailed from time to time in the company's filings with the securities authorities.

This document does not constitute an offer to sell, or a solicitation of an offer to buy, or a recommendation of any kind regarding any security or any interest in security.

2



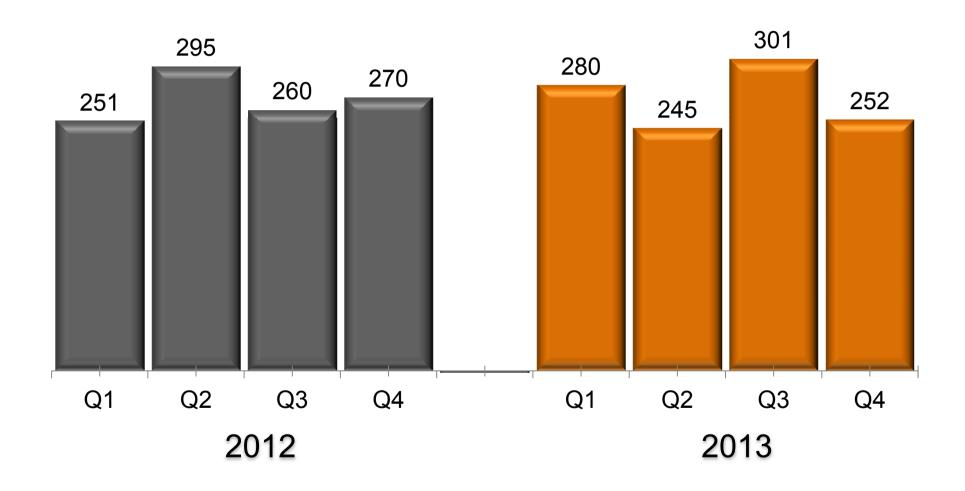
Net profit (NIS mil)



(1) Excluding the effect of the non-recurring provision for credit losses amounting to NIS191 million due to application of the Supervisor of Banks directive with regard to housing loans

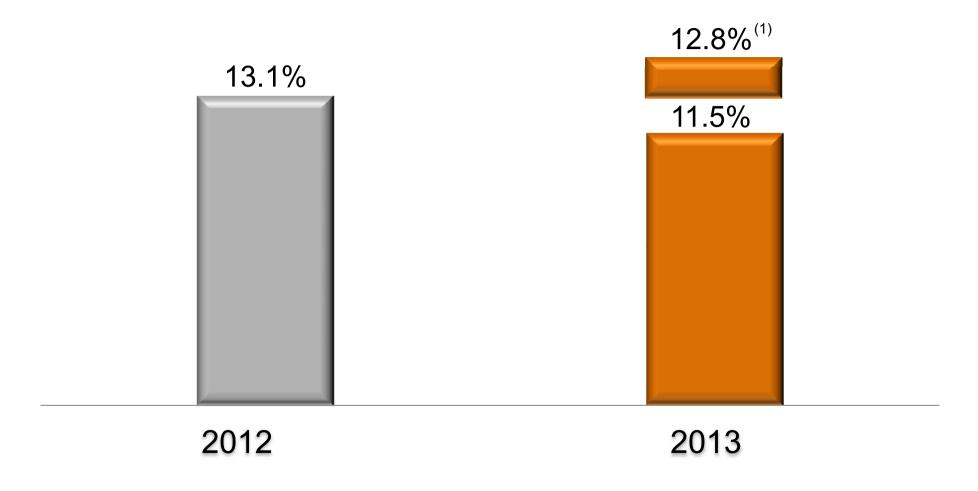


Net profit (NIS mil)





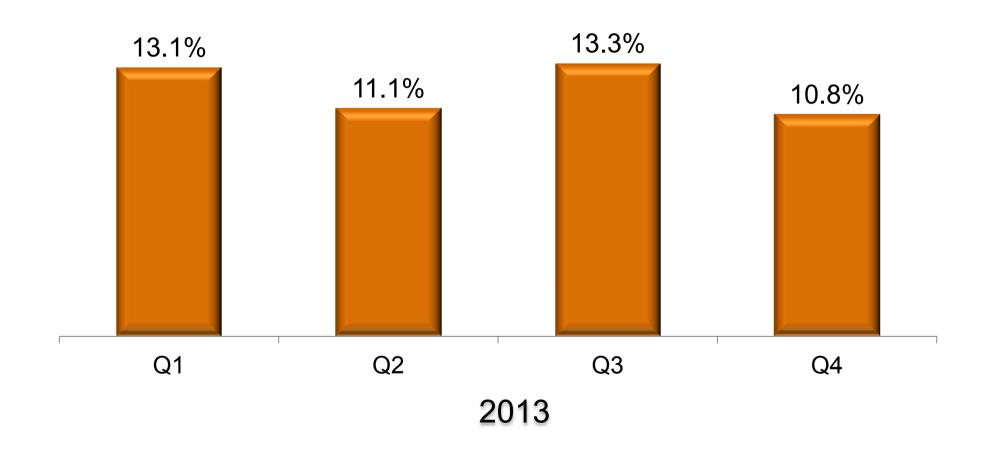
Net profit - ROE (NIS mil)



(1) Excluding the effect of the non-recurring provision for credit losses amounting to NIS191 million due to application of the Supervisor of Banks directive with regard to housing loans

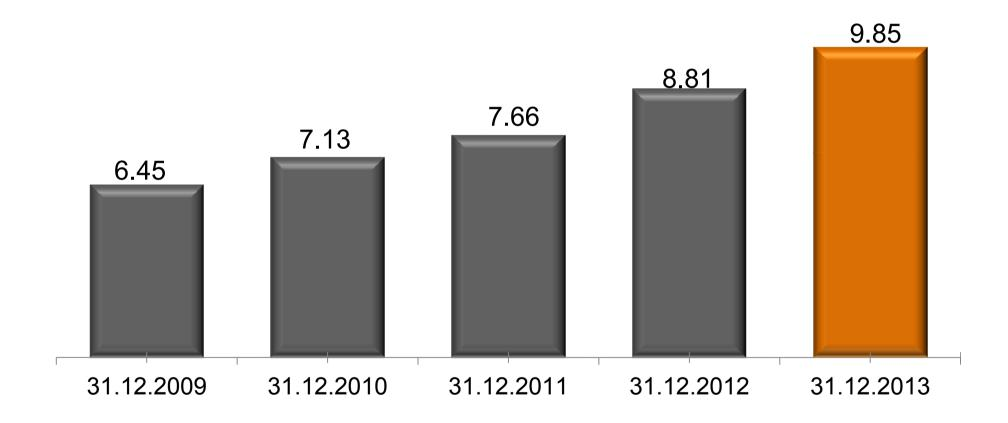


Net profit – ROE (NIS mil)



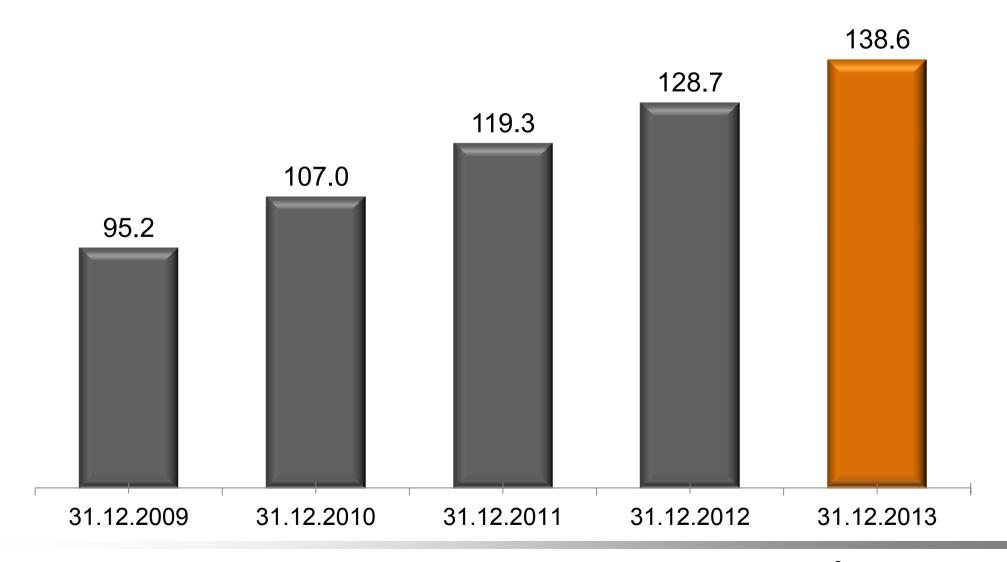


Equity (NIS bil)



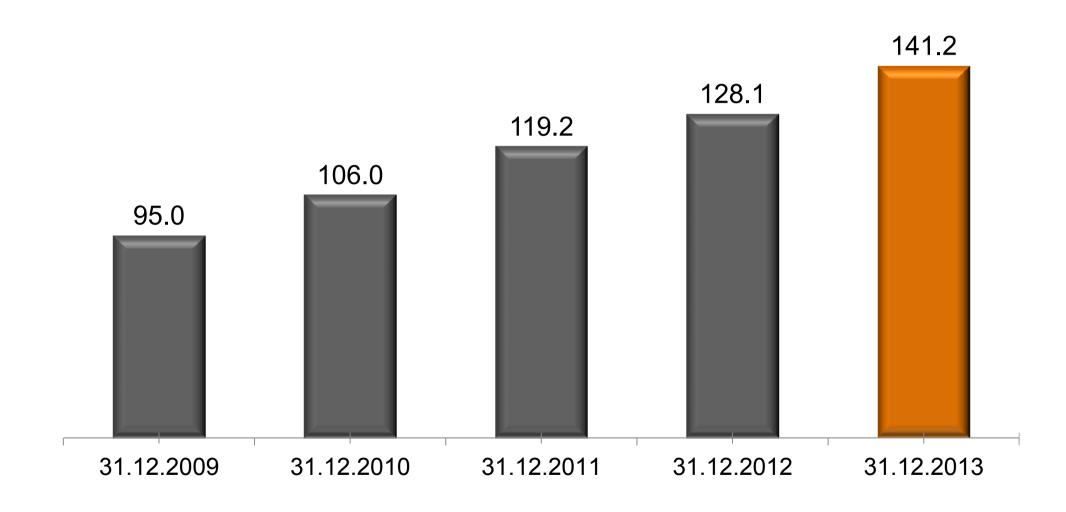


Loans to the public (NIS bil)

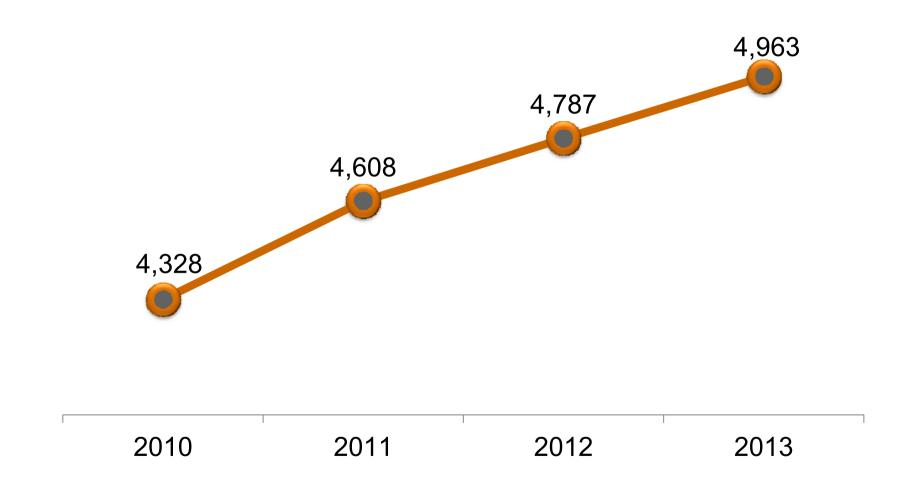




Deposits from the public (NIS bil)



Total Revenues (NIS mil)

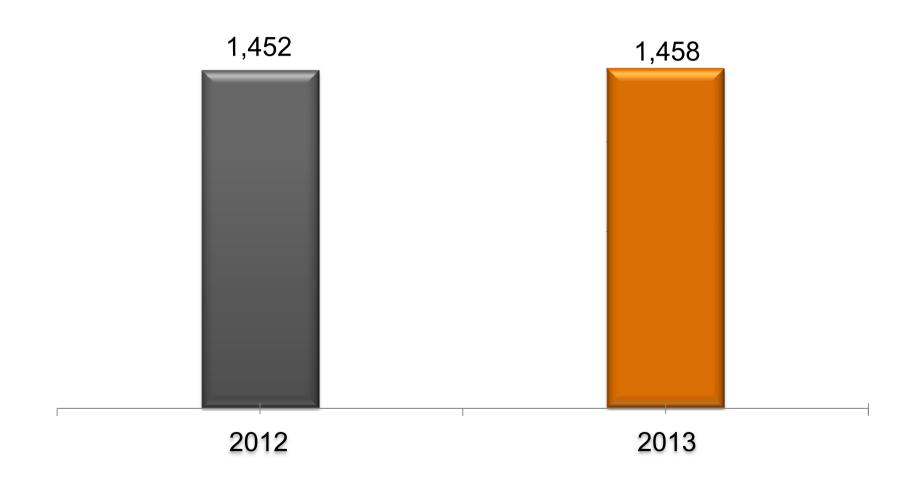




Profit from financing operations (NIS mil)

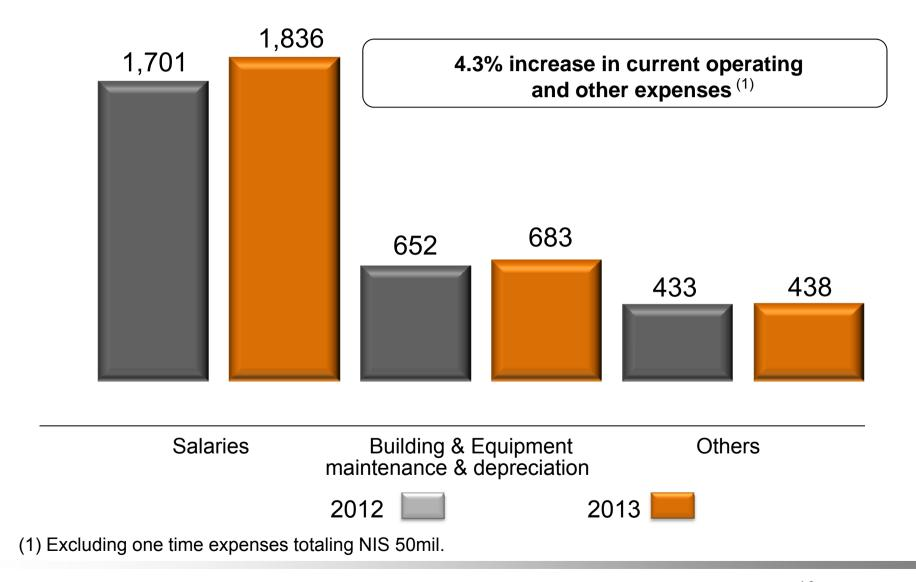
	2013	2012	Rate of change
Interest revenues, net	3,464	3,214	7.8
Non-interest financing revenues	14	95	
Total financing revenues	3,478	3,309	
Less:			
Income from collection of interest on troubled debt	74	155	
Gain from debentures	88	146	
Effect of accounting treatment of derivatives at fair value and others	21	(79)	
Linkage differential and exchange rate differentials with respect to impaired debt	(9)	1	
Total financing revenues from current operations	3,304	3,086	7.1
Bank of Israel interest at year end	1.00%	1.75%	

Commissions (NIS mil)



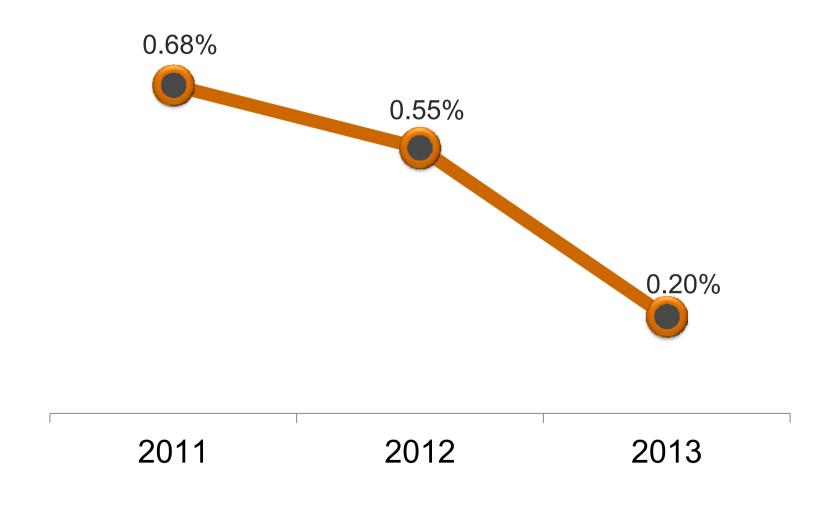


Operating and other expenses (NIS mil)



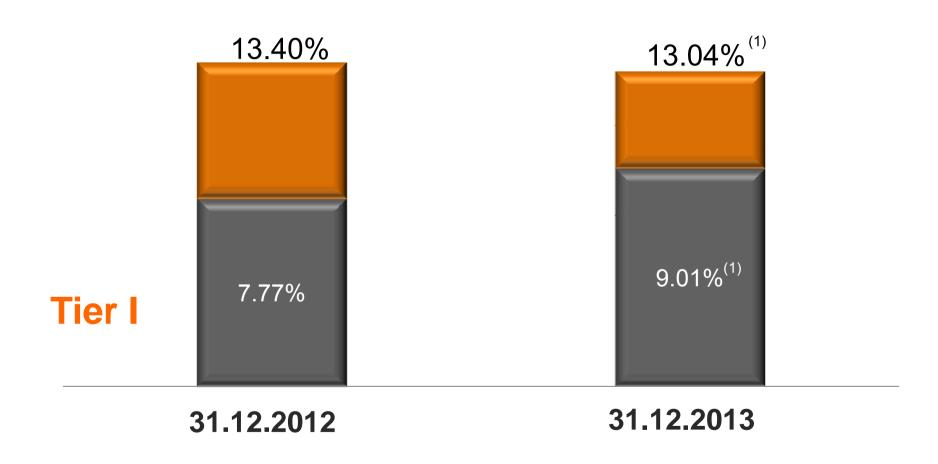


Provisions/loans to the public (Excluding mortgages)





Capital adequacy – Basel II



(1) 1.1.2014 – After application of Basel III – Tier 1 - 8.73%, Total ratio - 12.88%