Financial Statements

30 June 2007



Disclaimer

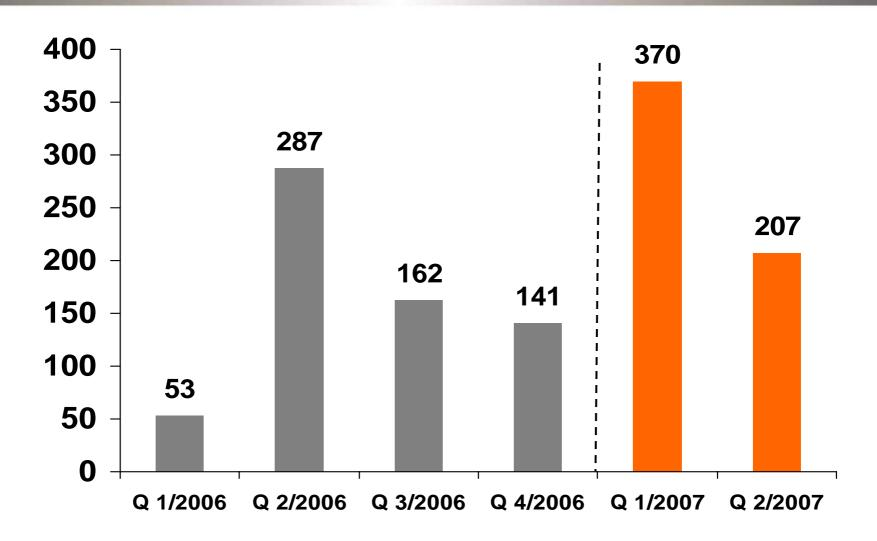
This document has been prepared by Mizrahi Tefahot Bank (UMTB) solely for use at the company's presentation.

The information contained in this document has not been independently verified. No representation or warranty express or implied is made as to, and no reliance should be placed on, the fairness, accuracy, completeness or correctness of the information or opinions contained herein. None of the company, or any of their employees or representatives shall have any liability whatsoever (in negligence or otherwise) for any loss howsoever arising from any use of this document or its contents or otherwise arising in connection with this document.

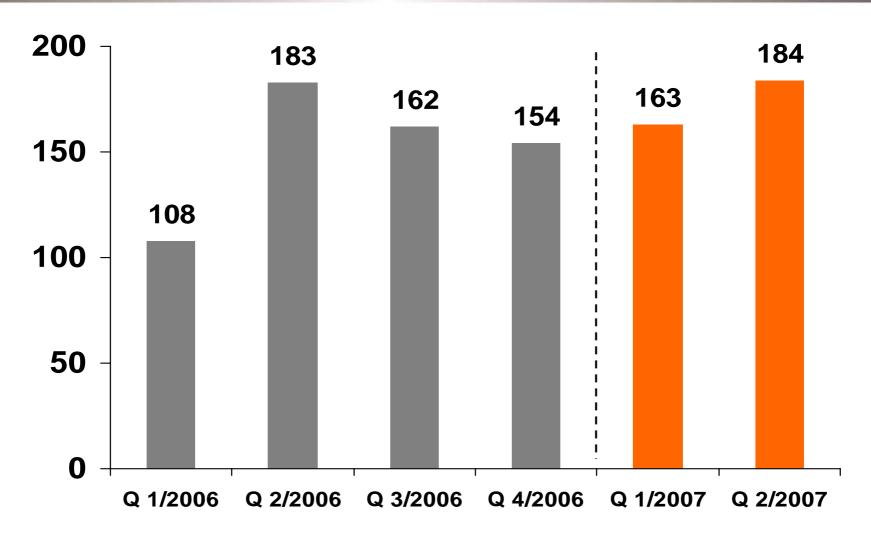
This document is being supplied to you solely for your information and may not be reproduced, redistributed or passed on, directly or indirectly, to any other person or published, in whole or in part, for any purpose. The distribution of this document may be restricted by law, and persons into whose possession this document comes should inform themselves about, and observe, any such restrictions. By accepting this report you agree to be bound by the foregoing instructions.

Forward looking statements for the company's business, financial condition and results of operations, are subject to risks and uncertainties, that could cause actual results to differ materially from those contemplated. Such forward looking statements, include but are not limited to, product demand, pricing, market acceptance, changing economic conditions, risks in product and technology development and the effect of the company's accounting policies, as well as certain other risk factors which are detailed from time to time in the company's filings with the securities authorities.

Net Profit (mil NIS)



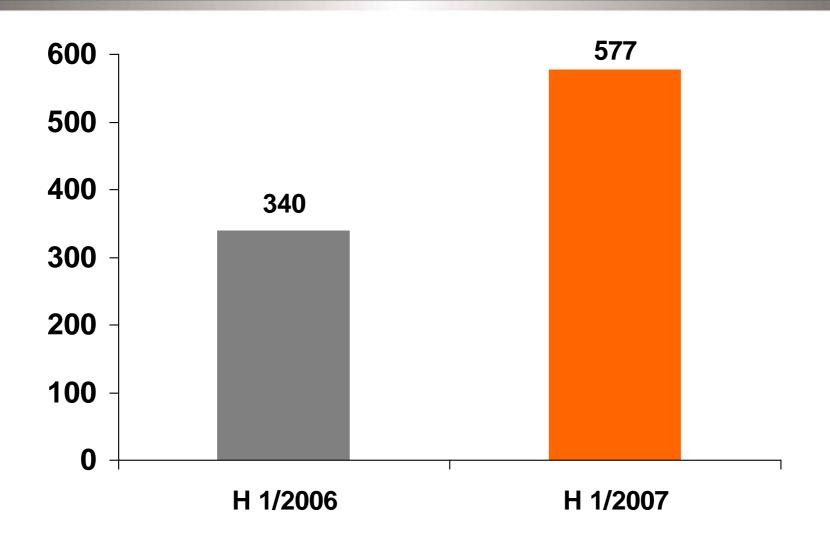
Net Profit (mil NIS) *





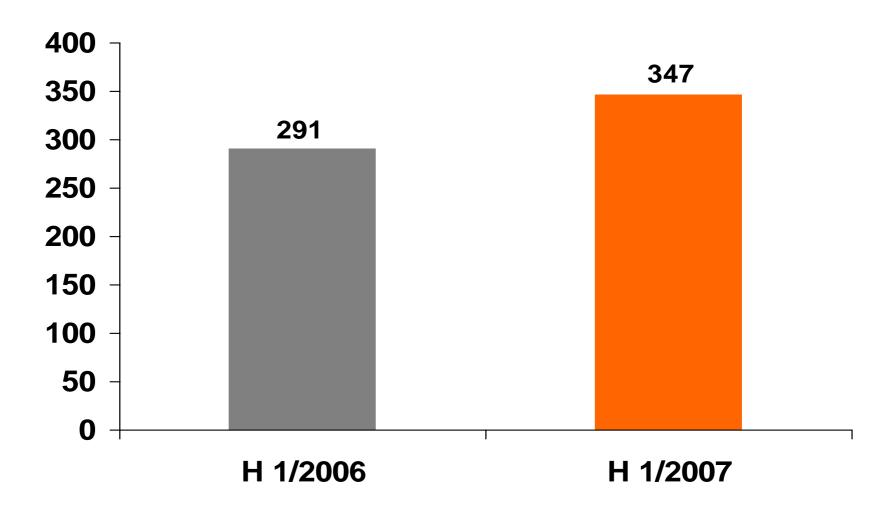
^{*} Excluding extraordinary activities

Net Profit (mil NIS)





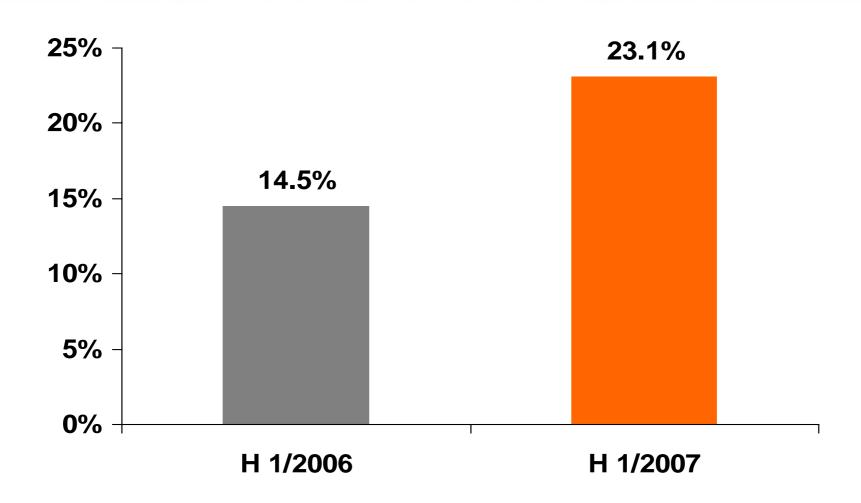
Net Profit (mil NIS) *





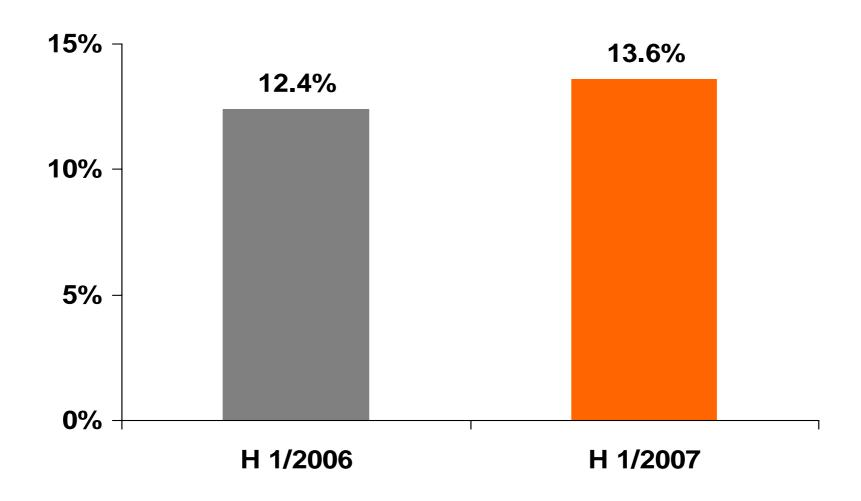
^{*} Excluding extraordinary activities

Return on Equity





Return on Equity *





^{*} Excluding extraordinary activities

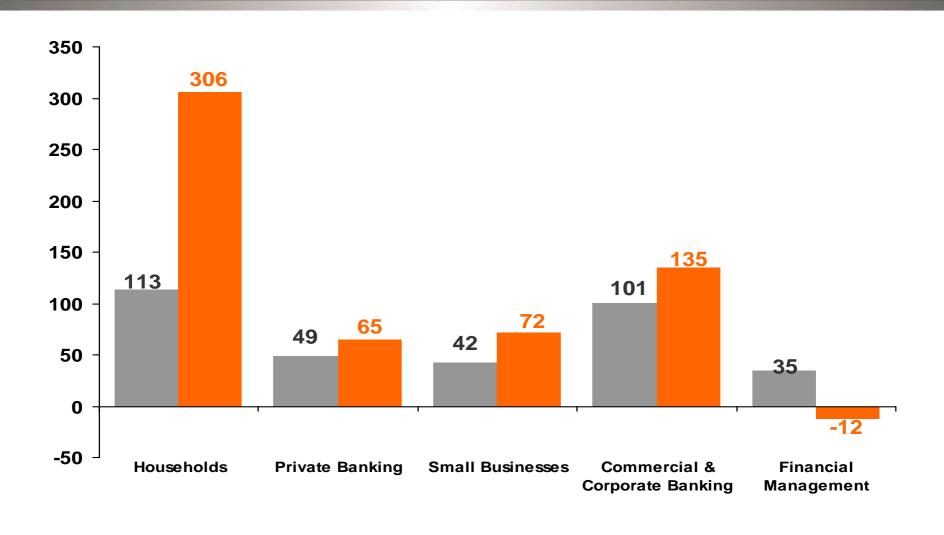
Extra-ordinary Items (mil NIS)

	H 1/2006	H 1/2007	%
Net profit Reported	340	577	69.7
Implementation of B.O.I directives regarding housing loans	54	-	-
Provision for retirement plan	208	-	-
Tax effect of above expenses	(99)	-	-
Sales of the mutual funds, provident funds & others	(212)	(230)	(8.5)
Net profit excluding extra-ordinary activities	291	347	19.2

Profit & Loss Statement (mil NIS)

	H 1/2006	H 1/2007	%
Income from Financing Operations	936	996	6.4
Provision for Doubtful Debts	180	113	(40.6)
Operating & Other Income	621	614	(1.1)
Operating & Other Expenses	1,169	949	(18.8)
Operating Profit before Taxes	208	548	-
Operating Profit before Taxes excluding extra-ordinary activities	470	548	17.9

Profit by Main Operating Segments (mil NIS)





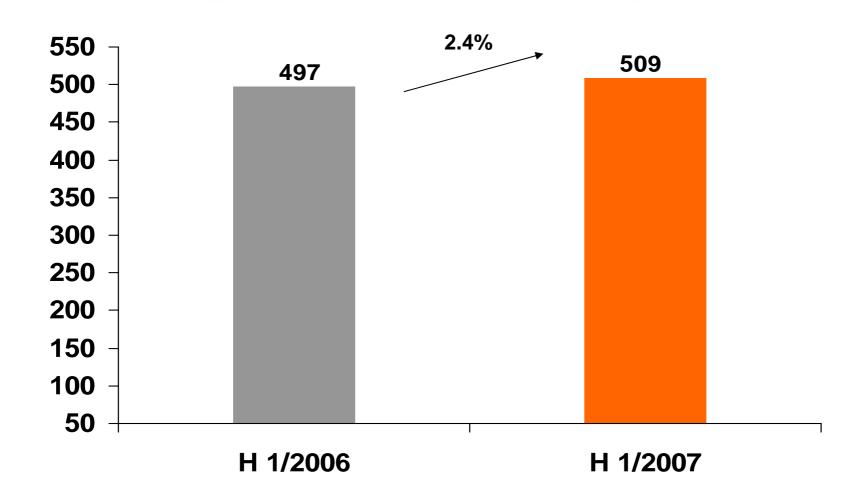
H 1/2006

H 1/2007

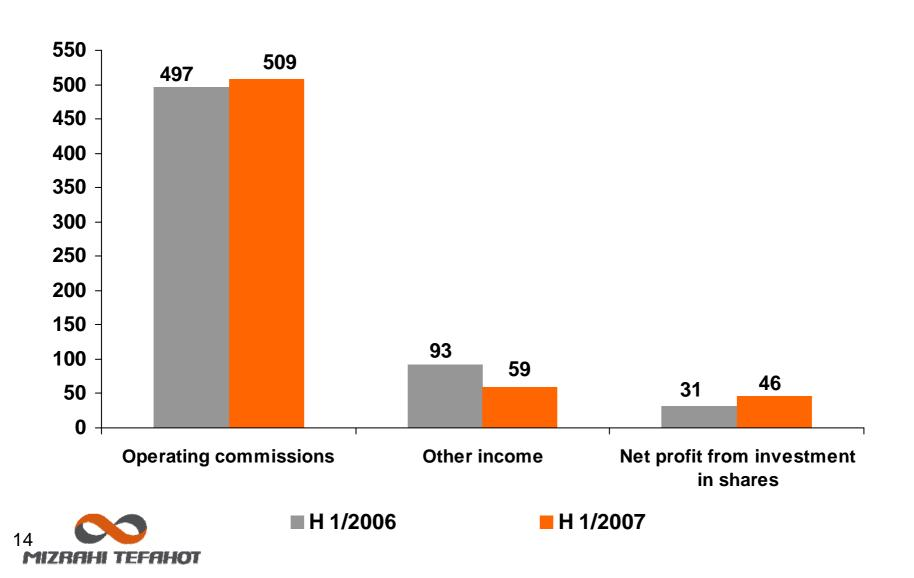
Profit from Financing Operations before Provision for Doubtful Debts

	H 1/2006	H 1/2007	%
Profit from ordinary activities	887	968	9.0
Profit on sales of debentures, net	6	22	-
Interest income on problem debts	50	75	50.0
Fair value adjustments	(14)	(39)	-
Others	7	(30)	_
Total profits from financing operations	936	996	6.4

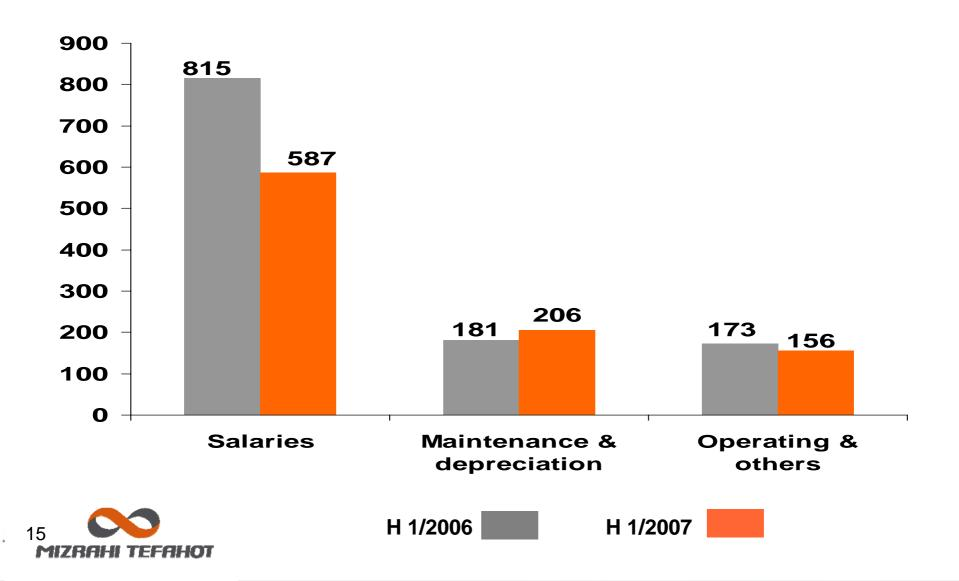
Operating Commissions



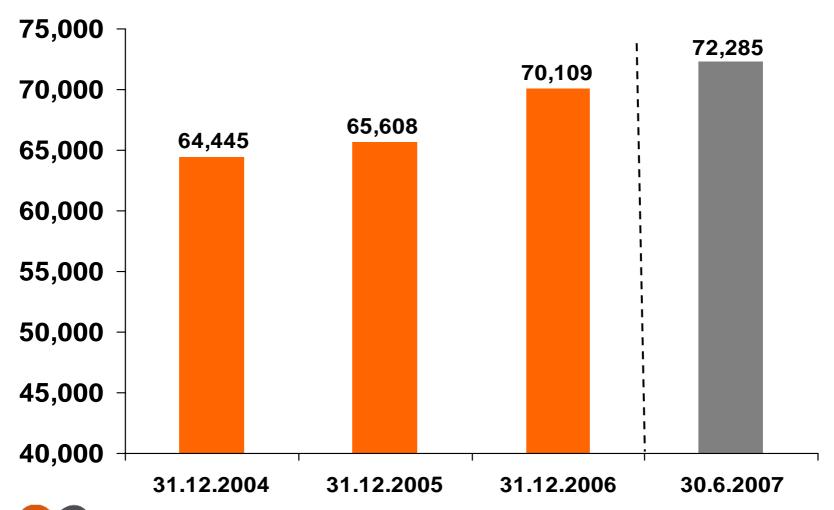
Operating and Other Income – Analysis (mil. NIS)



Operating & Other Expenses – Analysis (mil NIS)

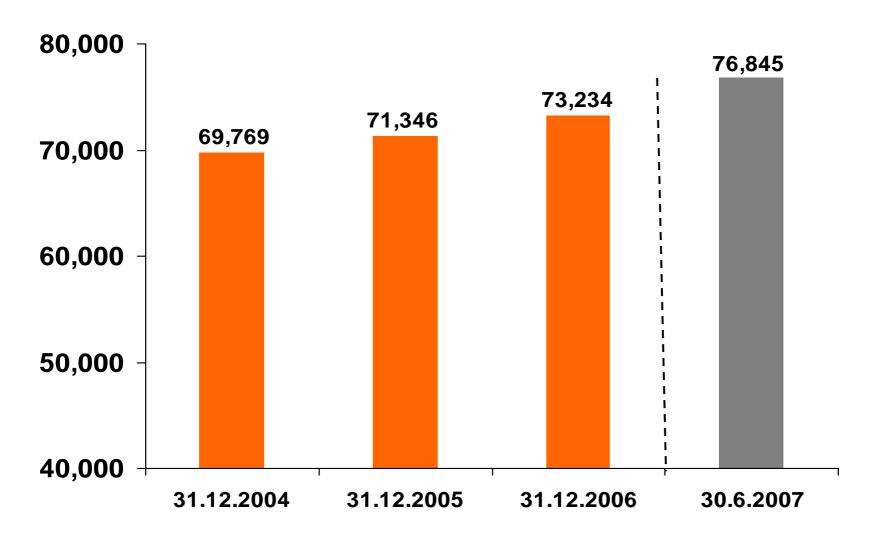


Loans to the Public (mil NIS)

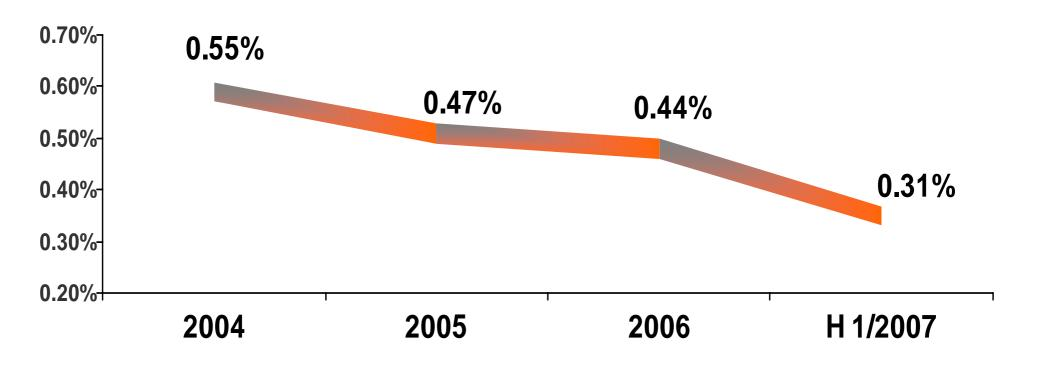




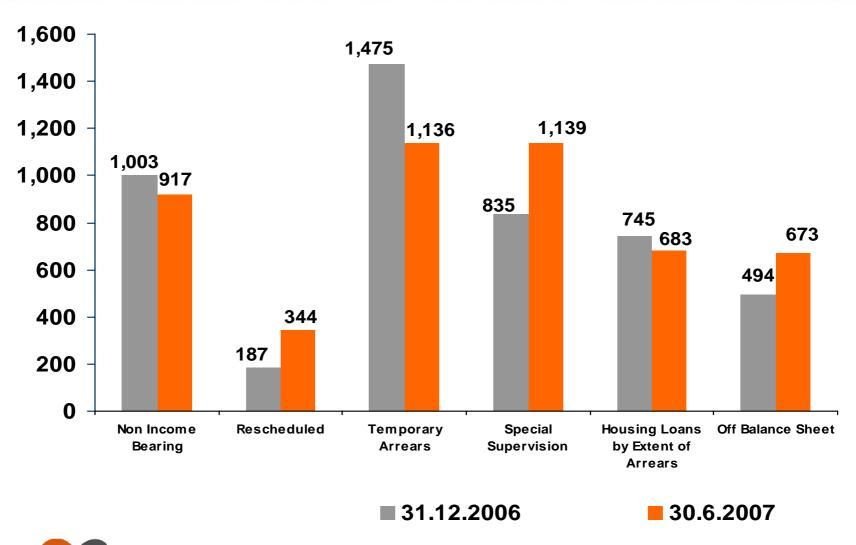
Deposits from the Public (mil NIS)



Ratio of Provisions / Loans to the Public

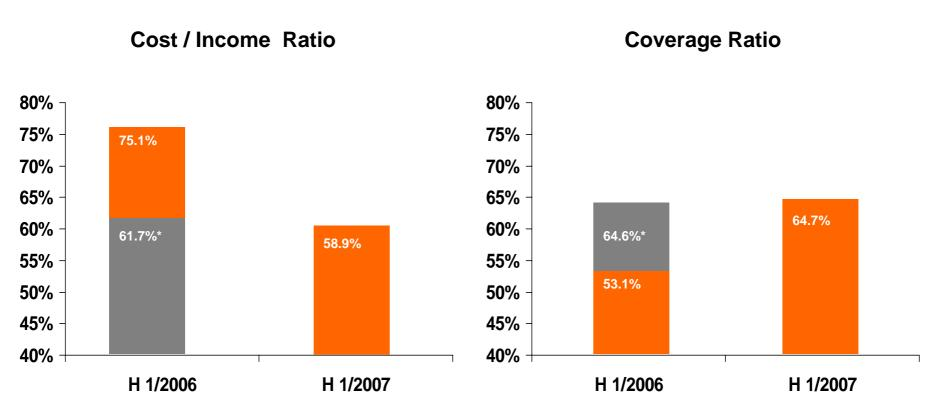


Problem Debts – Analysis (mil NIS)





Efficiency Ratios

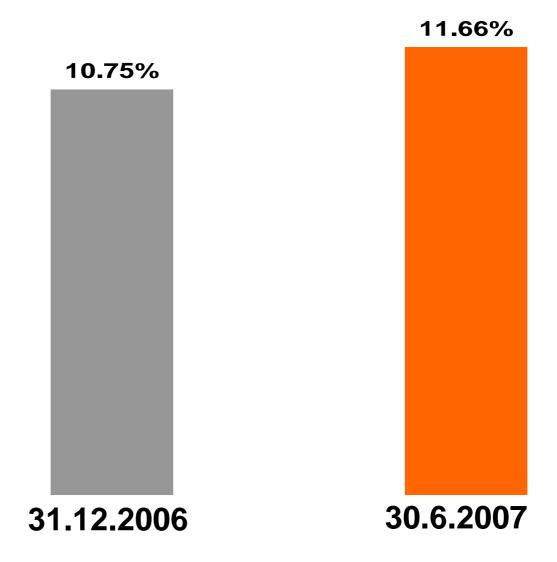


Cost/Income ratio = non-interest expenses divided by total pre-provision income and operating income Coverage ratio = operating income divided by non-interest expenses

^{*} Excluding provision for pension and severance

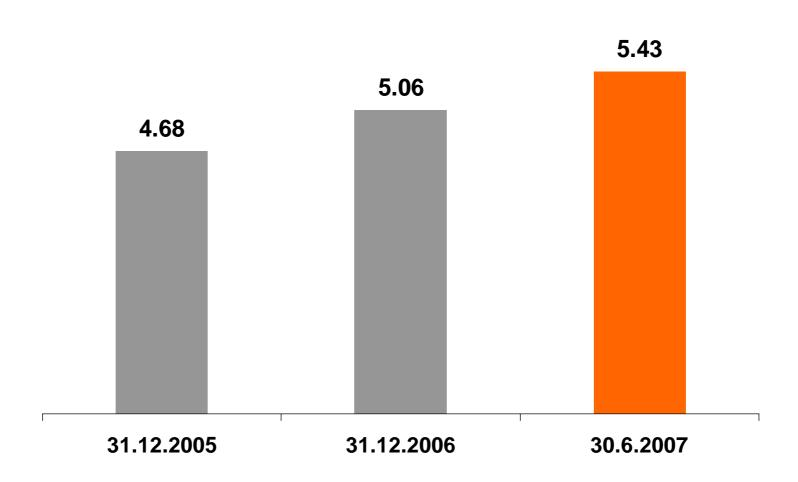


Capital Adequacy





Equity (Bil NIS)



Dividend

Dividend distribution policy (April 2006)*:

40% of the net operating profit 80% of the profit from extraordinary items

Dividend paid by the Bank:

	Total (mil NIS)	Profit per Share (NIS)
9/2006	125	0.57
11/2006	200	0.91
6/2007	200	0.91
9/2007 **	125	0.56

²³ MIZRAHI TEFAHOT

^{*} Subject to capital ratio limitations

^{**} Declared on August 20, 2007, payment date September 19, 2007

#